Anchor®

nchor

100 % Linen • Leinen • Lino • Linho Botanical Iris







Desian No.: AE20007

AnchorCrafts.com

MEZ Needlecraft GmbH, 2024. All Rights Reserved



AE20007 Botanical Iris

Anchor Linen Art. No 4678000 - #(Colour n°) 1 x # 00003; # 00004; # 00005, # 00009, # 00010, # 00011, # 00012, # 00015, # 00020, # 00021, # 00022, # 00023, # 00026, # 00027, # 00028, Cross Stitch

Intermediate



N°24 Tapestry needle

Botanical Iris Cross Stitch "25 x 14cm"

MATERIAL USED

14# White Aida

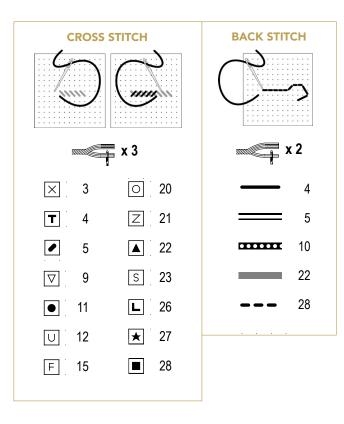
STITCHES USED Cross Stitch Back Stitch

INSTRUCTIONS

Iron the fabric lightly to take out any creases. During stitching we recommend the use of a frame or embroidery hoop to keep an even tension on your fabric.

To begin stitching select your first colour and cut a piece of thread to no more than 35-40cm in length. Anchor Linen thread is spun without any extra mercerization processes; keeping a natural finish. As the yarn retains the natural feel of linen you may find this a little more rustic and textured, much like linen fabric can be. Stitching with a slightly shorter piece of thread means it is easier to stitch with and reduces the likelihood of the thread becoming tangled . Anchor Linen is made up of six individual strands. Separate the number of strands needed as indicated.


We advise that you work stitches of the same colour close together and do not move to areas that are more than 2.5cm away as this makes subsequent stitching difficult and the thread may show through.





Please review our full terms of use of this pattern on our website © Copyright MEZ Needlecraft GmbH, 2024.

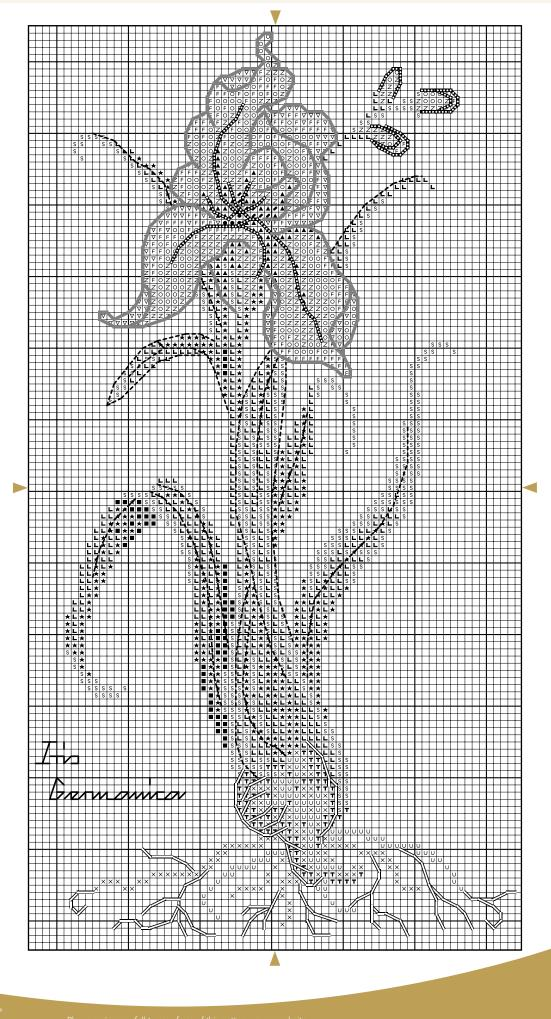






lease review our full terms of use of this pattern on our website O Copyright MEZ Needlecraft GmbH, 2024.







lease review our full terms of use of this pattern on our website Ocopyright MEZ Needlecraft GmbH, 2024.